

Three critical processes – solids separation, sludge thickening and dewatering - are performed in one compact unit, removing >50% TSS, >20% BOD and producing drier sludge (20-30% DM). A Salsnes Filter system can completely replace conventional primary treatment and does so in a fraction of the footprint, at 30-60% lower capital cost and with significantly lower total lifecycle costs. What's more, sludge handling, transportation and disposal costs are drastically reduced. Today, Salsnes Filter systems are installed around the world in a variety of applications within municipal wastewater treatment plants and in challenging industrial solids separation applications.

Cost-effective, compact, high-performing, chemical-free and sustainable – the Salsnes Filter system defines eco-efficient.

## All the Flexibility you need

With both Enclosed and Open modular systems, unlimited design flow capacity and the option to install indoors or out, the Salsnes Filter system provides all the flexibility you need.

## Seemingly endless **Applications**

## Municipal wastewater treatment

- Enhance primary treatment performance
  - without adding chemicals
- Solids separation upstream of:
  - Oxidation Ditches
  - Sequencing Batch Reactors
  - Biological Aerated Filters
  - Dissolved Air Flotation
  - Moving Bed Bio Reactors
- Primary treatment for new plants
- Primary sludge thickening
- Primary sludge dewatering
- Increase primary or secondary process capacity
- Plant expansion where land is expensive or unavailable
- Dig-free, concrete-free solution for mountainous or earthquake-prone areas
- Combined sewer overflow (CSO) treatment
- Stormwater treatment

#### Industrial wastewater treatment

- Aquaculture
- Tanneries
- Pulp & paper
- Slaughterhouses
- Food processing
- Breweries and wineries



Free-standing Enclosed Model



Open model for concrete channel installation

### Filtermesh & Cogwheel Design


The filtermesh is made of polyethylene and is very durable. The way it's mounted and tensioned to the cogwheel is patented - it improves performance and allows the filter to handle higher flow rates, increasing treatment capacity in a smaller footprint.

## **Unlimited Design Flow Capacity**

The modular design of the Salsnes Filter system allows for installation configurations to serve any capacity requirement. Each module can have up to 12 filters (six per side). Each side (or half module) performs together as one, sharing components such as the dewatering unit and compressed air for the Air Knife cleaning system.



The Agua Prieta WWVTP in Guadalajara Mexico arranged modules to treat 350 MGD (1325 MLD) of stormwater using only 10,550 ft² (980 m²) of land. Primary settling tanks would have needed 215,000 ft² (20,000 m²) of land.



## Programmable Logic Controller (PLC)

The PLC makes this a completely automated system, ideal for remote or unstaffed facilities. A water pressure sensor tells the unit when to rotate the filtermesh (and at what speed), while the PLC simultaneously starts the Air Knife and sludge screw press.



\*Two SF:6000 units shown, in parallel configuration

#### **Quick Connects**


You will find only quick connects for fast and easy maintenance.

#### Access Hatch

Enables quick visual inspections of performance and internal components.

#### Air Knife

The Air Knife filtermesh cleaning system starts automatically when the mesh begins to rotate. It uses compressed air to clean, which has many benefits compared to scrapers, brushes or water-based cleaning systems. Air is gentler on the mesh (to elongate its life) and on particles (so they don't break into smaller pieces). Air cleaning also keeps sludge drier for more effective dewatering.




## Integrated or Stand-alone Dewatering Unit


To save space and money, the enclosed unit contains an integrated sludge thickening and dewatering process. Typical dewatering results are 20-30% DM. For larger installations, a free-standing dewatering unit is available (shown below) to dewater sludge from multiple filters. It applies higher pressure to produce even drier sludge (40% DM typical).




Separation, thickening and dewatering - all in one compact unit.



- (1) Wastewater enters the inlet chamber.
- 2 The solids above the filtermesh create a "filter mat." The mat enhances filtration performance as particles build-up on the mesh, creating progressively smaller holes that retain increasingly smaller particles.
- (3) Water that is filtered past the mesh exits through the outlet.



- (Measured by a water pressure sensor) and the filtermesh starts to rotate like a conveyor belt, transporting sludge and enabling the thickening process.
- (5) Gravity thickens the sludge to 4-6% DM (dry matter).
- **6** Sludge drops into the collection area.

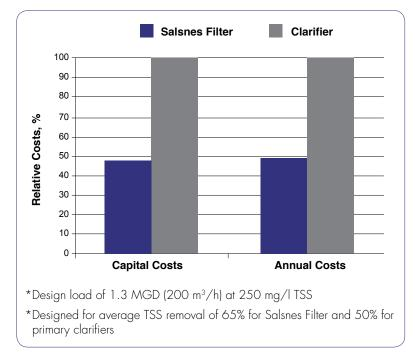


- 7 Using air (not water) the Air Knife automatic cleaning system removes any remaining sludge from the filtermesh into the collection area.
- **8** A screw press further dewaters the sludge to 20-30% DM before it exits the unit.

## Compared to conventional primary treatment, a Salsnes Filter system can offer:

- 30 60% lower investment cost. See Figure 1.
- 1/10<sup>th</sup> the land requirements. See **Figure 2**.
- Integrated thickening and dewatering
- Significantly lower lifecycle costs
- Smaller volume of drier sludge that reduces disposal costs. See Figure 3.
- Less civil works (no concrete basins required)
- Higher removal of TSS (>50%) and BOD (>20%) with the ability to design systems for up to 80% TSS removal
- Smaller secondary/biological treatment processes (less aeration and/or space needed)
- Primary sludge with higher energy value
- Fully-automated equipment that needs no on-site supervision
- Fast and easy maintenance
- Lower operating costs (no chemicals to purchase and lower energy consumption)

Figure 1. Cost Comparison



The above evaluation was completed by the Norwegian State Pollution Control Agency to discover cost efficient technology that could fulfill the European Union's stringent criteria for primary treatment. As you can see, savings are substantial. A Salsnes Filter system costs half that of conventional primary sedimentation and clarification.

## Customers Say:


"Our board wanted to expand from 2 to 3.5 MGD by adding another oxidation ditch. Instead we added better primary treatment and were able to defer spending several million dollars by spending \$250k on a Salsnes filter"

- Riviera Utilities in Foley, Alabama, USA
- "Our real driver was to reduce the loading on the downstream processes, which was successfully accomplished."
- Ralph Martini, Plant Operator Heyburn WWTP, Idaho, USA



Heyburn WWTP, Idaho, USA


Figure 2. Land Requirements Comparison
Tromso WWTP, Norway - 10.5 MGD (40 MLD)





For those expanding primary or secondary capacity where land is expensive or unavailable, a Salsnes Filter system is ideal. It will typically use  $1/10^{th}$  the land of conventional treatment systems. The wastewater treatment plant in Tromso, Norway would have needed 21,530 ft² (2000 m²) of land to install clarifiers. Instead they installed a Salsnes Filter system and only used 1,600 ft² (150 m²) of land.

Figure 3. Sludge Volume Comparison Enderby WWTP, BC, Canada - 365 gpm (23 1/s)

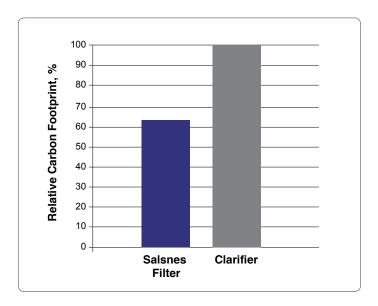




Prior to installing a Salsnes Filter system, the Enderby WWTP produced sludge with only 1-2% DM. Installing Salsnes upstream of the oxidation ditch reduced the plant's total sludge volume by 87% - thanks to the integrated thickening and dewatering processes in the Salsnes Filter SF:4000.

### There are even **Environmental** benefits

- Less  $CO_2$  produced during construction and operation. See **Figure 4**.
- No chemicals/polymers required
- Less concrete for installation due to small footprint



**Figure 4.** This lifecycle assessment compares the carbon footprint of the Salsnes Filter SF:6000 to a clarifier in a 2 MGD (88 l/s) municipal wastewater treatment plant. It reveals that over 20 years, the Salsnes Filter system has a substantially lower environmental impact.

Clarifier	Carbon Footprint (kg CO <sub>2</sub> e)
Making rebar, scrapers and concrete for tanks	195,033
Scraper replacement	98,495
Energy requirement (for scrapers, pumps and dewatering)	428,560
Total (20 years)	722,088

Salsnes Filter	Carbon Footprint (kg CO <sub>2</sub> e)
Making chamber, filtermesh and building surrounding infrastructure	4,418
Filtermesh replacements	2,920
Energy requirement (for filtermesh, Air Knife and screw press)	452,720
Total (20 years)	460,058



## Our Company

Operating from Norway since 1991, we have focused on perfecting our solids separation filter technology through research, product development, testing, and quality initiatives. This focus and dedication has produced a highly efficient and reliable filter that maximizes solids separation, while dramatically decreasing costs including capital, operating, maintenance and land. With installations around the world and in a variety of municipal and industrial applications, the Salsnes Filter system is synonymous with eco-efficient solids separation technology.

Salsnes Filter is a brand in the Trojan Technologies group of businesses.

## About Trojan Technologies

The Trojan Technologies group of businesses offers products under the brands Aquafine, OpenCEL, Trojan Marinex, TrojanUV, Salsnes Filter, US Peroxide and VIQUA. Applications and markets served include municipal wastewater, drinking water, environmental contaminant treatment, water treatment in residential and commercial/industrial, filtration and biosolids treatment. Trojan Technologies has offices in Australia, Canada, China, France, Germany, Italy, Mexico, Spain, United Arab Emirates, United Kingdom, and United States. For more information on our businesses, please visit www.trojanuv.com.

# System **Specifications**

Model	SF:1000	SF:2000	SF:4000	SF:6000
Style	Enclosed, free-standing			
Material of Construction	3 1 6L Stainless Steel			
Weight	1,102 lbs (500 kg)	2,006 lbs (910 kg)	2,425 lbs (1100 kg)	2,954 lbs (1340 kg)
Performance				
Hydraulic Capacity	159 gpm (10 l/s)	555 gpm (35 l/s)	1,110 gpm (70 l/s)	2,219 gpm (140 l/s)
TSS Removal (Typical design)	40-80%			
BOD Removal (Typical design)	20-35%			
Sludge Dry Matter (integrated unit)	20-30%			
Sludge Dry Matter (stand-alone unit)	40%			
Dimensions				
Length x Width x Height (complete unit)	5 x 4.4 x 4.7' (1.5 x 1.3 x 1.4 m)	6.8 x 5.4 x 4.5' (2.1 x 1.6 x 1.4 m)	7.8 × 6.5 × 5.2' (2.4 × 2.0 × 1.6 m)	9.1 x 8.1 x 5.8' (2.8 x 2.5 x 1.8 m)
Inlet Diameter (pumped/gravity)	4 " (100 mm)	6"/8" (150/200 mm)	8" / 14" (200/350 mm)	10" / 16"(250/400 mm)
Outlet Diameter	6" (150 mm)	10" (250 mm)	14" (350 mm)	16" (400 mm)
Overflow Diameter	Combined with outlet	10" (250 mm)	14" (350 mm)	16" (400 mm)
Hot Water Connection	½″ NPT or 13 mm BSP			
Cold Water Connection	½″ NPT or 13 mm BSP			
Utilities				
Operating Power Consumption (Typical)	2.1 KW	3.6 KW	4.6 KW	5.5 KW

Model	SFK:200	SFK:400	SFK:600	
Style	Concrete open channel (by others)			
Material of Frame	3 1 6L Stainless Steel			
Weight	661 lbs (300 kg)	816 lbs (370 kg)	1,543 lbs (700 kg)	
Performance				
Hydraulic Capacity	951 gpm (60 l/s)	1,902 gpm (120 l/s)	3,487 gpm (220 l/s)	
TSS Removal (Typical design)	40-80%			
BOD Removal (Typical design)	20-35%			
Sludge Dry Matter (integrated unit)	20-30%			
Sludge Dry Matter (stand-alone unit)	40%			
Dimensions				
Length x Width x Height (frame)	6.6 x 3.3 x 5' (2 x 1 x 1.5 m)	8 x 3.3 x 4.2′ (2.4 x 1 x 1.3 m)	8 x 5.9 x 5.9′ (2.4 x 1.8 x 1.8 m)	
Inlet/outlet	Channel mounted. Default 3.3' (1m) channel width. Adaptations possible on request.	Channel mounted. Default 4.3' (1.3 m) channel width. Adaptations possible on request.	Channel mounted. Default 6' (1.8 m) channel width. Adaptations possible on request.	
Overflow	Arranged in channel wall.			
Hot Water Connection	½″ NPT or 13 mm BSP	1/2" NPT or 13 mm BSP	3/4" NPT or 19 mm BSP	
Cold Water Connection	½″ NPT or 13 mm BSP	1/2" NPT or 13 mm BSP	3/4" NPT or 19 mm BSP	
Utilities				
Operating Power Consumption (Typical)	3.6 KW	4.6 KW	5.5 KW	

